

# HOLT CALIFORNIA Physical Science

## Study Guide A with Directed Reading Worksheets







## **Contents**


The Natur	e of Phys	sical Sci	ence		
- " u		• · · · · · · · · · · · · · · · · · · ·	••••	⋖.	 
Data in Sci					
- M=	_, ,	• · · · · · · · · · · · · · · · · · · ·	••••	<	 
<b>Properties</b>	of Matte	er			
ત્ _ પ્રા	-1 '	• · · · · · · · · · · · · · · · · · · ·	·····	<b></b>	 
States of N					
ղ _ [Վ <u>գ.</u>	-1 '	• · · · · · · · · · · · · · · · · · · ·	••••	<b></b>	 43
Elements,	Compou	nds, an	d Mixtu	ires	
ղ _ լ (Հ <u>գ</u>	-1 '	• . u		<b>-</b> .	 
Introductio	on to Ato	ms			
ત્ર _ પ્રકુ	_1 /	• · · · · · · · · · · · · · · · · · · ·		<b></b>	 
The Period	lic Table				
	_1	• u		⋖.	 
Chemical E	Bonding				
- " u	-1 '	• · · · · · · · · · · · · · · · · · · ·	••••	<b></b>	 
<b>Chemical F</b>	Reactions	5			
- - Ի	-1 '	• · · · · · · · · · · · · · · · · · · ·	••••••••••••••••••••••••••••••••••••••	<b>-</b>	 
Chemical (	Compour	nds			
- " u		u	•••••• <u>•</u> •	<b></b> .	 107

The Chemistry o	f Living Th	ings	
7 W - 1	· u	············ <u>•</u> •.	 121
Matter in Motion	1		
- M 1	• · u	 ≛ ∢.	 128
<b>Forces and Motio</b>	on		
7 <u>14 - 1</u>	<b>u</b> ( •   f <sub>1 1</sub> -	<u>«</u>	 142
Forces in Fluids			
7 u = 1	• · u	<u> </u>	 155
Stars, Galaxies, a	and the Un	iverse	
7 <u>14 - 1</u>	, u	···········. <u>≮</u>	 166
Our Solar System	n		
1 y - 1	<. u		 182

7	Ł	 _

#### **APPLYING THE ANSWERS**

#### **Saving Lives**




## **Directed Reading A**

Section: Scientific Methods WHAT ARE SCIENTIFIC METHODS?

Write the letter of the correct answer in the space provided.

7		<u>-</u>	 	
Directed Reading	A continued			
continuedo	0	n	t	

Use the terms from the following list to complete the sentences below.



#### Analyzing **Pro e**

#### **DRAWING CONCLUSIONS**

#### The **Proteus** Conclusion

#### **COMMUNICATING RESULTS**

## **Directed Reading A**

Section: Safety in Science (pp. 22-27)

**KEEPING YOURSELF SAFE** 

Write the letter of the correct answer in the space provided.



**Avoiding Accidents** 

**Reporting Accidents** 



#### **ELEMENTS OF SAFETY**

**Understanding Safety Symbols** 



Match each safety symbol with the correct meaning. Write the letter in the space provided.

#### Following Safety Symbols

8. a. b. a.

#### **Following Directions**

.C. \_\_47,(वर्ष्ट्राच्याच्याच्या d. \_ च्या

ביי"\_נו ן ! a. י ל בין וייבון

C. + - - 1

#### Neatness

#### **Using Proper Safety Equipment**

d. - - 1

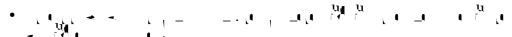
## Science and Scientists VOCABULARY

In your own words, write a definition of the following term in the space provided.

1. .

#### **SECTION SUMMARY**

Read the following section summary.



Skills V	Vorksheet)

#### **Scientific Methods VOCABULARY**


In you	our own words, write a definition of the following term	in the space provided.
_		
_		

## Safety in Science VOCABULARY

In your own words, write a definition of the following term in the space provided.

1. <sub>1</sub>

#### **SECTION SUMMARY**



## **Directed Reading A**

#### **Section: Tools and Models in Science** (pp. 42-49)

Write the letter of the correct answer in the space below.

#### **TOOLS IN SCIENCE**

#### MAKING MEASUREMENTS

#### The International System of Units

#### **Temperature**

Write the letter of the correct answer in the space below.

d.  $A_{i}^{u}$ 

b. = = 1 1

#### **MODELS IN SCIENCE**

**Models: The Right Size** 

Write the letter of the correct answer in the space below.

The Limits of Models

USING MODELS FOR SCIENTIFIC PROGRESS

#### **SCIENTIFIC THEORIES**

Match the correct definition with the correct term. Write the letter in the space provided.

## **Directed Reading A**

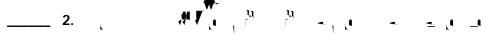
#### **Section: Organizing Your Data**

**CREATING A DATA TABLE** 

Write the letter of the correct answer in the space below.



**Organizing: The First Step** 



#### **Variable and Controlled Parameters**



#### **CREATING A GRAPH**



7	٤	

#### REPRODUCIBILITY OF DATA

#### DESCRIBING THE ENTIRE SET OF DATA

## **Tools and Models in Science VOCABULARY**

In your own words, write a definition of the following terms in the space provided.





٦				<u> </u>			
Skills Wor	ksheet						
Vocal	bularv	and 9	Section	n Sum	marv <i>l</i>	1	
Skills Worksheet  Vocabulary and Section Summary				a. y <i>1</i>	1		

Skills	Worksheet

## **Analyzing Your Data VOCABULARY**

In your own words, write a definition of the following terms in the space provided.


- 1., \_•
- 2.,
- 3. , \_\_\_
- 4. 🜓 🗡

#### **SECTION SUMMARY**

Read the following section summary.


•

7	٤	




#### Measuring the Volume of Liquids

Use the terms from the following list to complete the sentences below.




#### Volume of an Irregularly Shaped Solid Object

Use the terms from the following list to complete the sentences below.



#### **MATTER AND MASS**

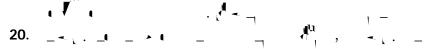
Write the letter of the correct answer in the space provided.



#### The Difference Between Mass and Weight

#### Measuring Mass and Weight

Use the teams from the following list to complete the sentences below.



- , -


# **Directed Reading A**

#### Section: Physical Properties (pp. 84-89)

Write the letter of the correct answer in the space provided.



#### **IDENTIFYING PHYSICAL PROPERTIES**



Match the correct example with the correct property. Write the letter in the space provided.

Match the correct example with the correct property. Write the letter in the space provided.

#### Density

Write the letter of the correct answer in the space provided.

a. *D m* 

c.  $D \frac{V}{m}$ 

**Density of Solids** 



Density, Floating, and Sinking




**Liquid Layers** 



#### PHYSICAL CHANGES: NO NEW SUBSTANCES

Use the terms from the following list to complete the sentences below.



#### **Examples of Physical Changes**

Write the letter of the correct answer in the space provided.

23.
a.
b.
c.


#### **Reversibility of Physical Changes**

#### **Matter and Physical Changes**

# **Directed Reading A**


# **Section: Chemical Properties IDENTIFYING CHEMICAL PROPERTIES**

Use the terms from the following list to complete the sentences below.



#### **Comparing Physical and Chemical Properties**

Write the letter of the correct answer in the space provided.




#### **Characteristic Properties**



#### **CHEMICAL CHANGES AND NEW SUBSTANCES**

Use the terms from the following list to complete the sentences below.



What Happens During a Chemical Change?

Write the letter of the correct answer in the spceg3iCvide d.

**Signs of Chemical Changes** 

a. \_ \_ \_ \_ \_ \_ .

b. \_ \_ \_ \_ \_ \_ \_ .

c. \_ \_ \_ \_ \_ \_ .

#### **Matter and Chemical Changes**

#### PHYSICAL VERSUS CHEMICAL CHANGES

#### **Reversing Changes**

#### What Is Matter?

#### **VOCABULARY**

In your own words, write a definition of the following terms in the space provided.

- 1., \_ -
- 2. 📲
- 3. , i
- 4. \_
- 5. **V**

#### **SECTION SUMMARY**

Readthe following section summary.

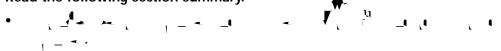
Skills	Worksheet

# Physical Properties **VOCABULARY**

2. .

#### **SECTION SUMMARY**

Read the following section summary.



# **Chemical Properties VOCABULARY**

In your own words, write a definition of the following terms in the space provided.

1. 1. A. A.

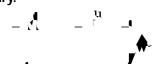
2.

#### **SECTION SUMMARY**

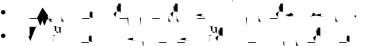
Read the following section summary.

Read the following section summary.









- · ind a de penne all

	<u> </u>
•	

- a. . . .
- b. .
- C. \_ ¬
- d. (1 = \_ \_ ' 1 = \_ \_

#### **GASES**

\_\_\_\_\_10. \_ \_ \_ !
a. \_ \_ \_ \_ \_ \_ .
b. \_ \_ \_ \_ \_ \_ \_ .
c. \_ \_ \_ \_ \_ \_ \_ .

d. , - ! . !! - . . !!.

#### **PLASMAS**

# **Directed Reading A**

**Section: Changes of State ENERGY AND CHANGES OF STATE** 

#### **EVAPORATION: LIQUID TO GAS**

#### **Evaporation and Boiling**

#### **Effects of Pressure on Boiling Point**

#### **CONDENSATION: GAS TO LIQUID**

#### **SUBLIMATION: SOLID TO GAS**

b. -

19. b. c. d.

#### TEMPERATURE AND CHANGES OF STATE

20. a. b. c.

#### **Four States of Matter VOCABULARY**

In your own words, write a definition of the following terms in the space provided.

2. 📲

3.4 L

4. \_

5. 🚚 \_

#### **SECTION SUMMARY**

Read the following section summary.

#### **Changes of State VOCABULARY**

In your own words, write a definition of the following terms in the space provided.



3. \_\_\_\_\_

5. **.** . \_ . .

6. the thing is a

#### **SECTION SUMMARY**

Read the following section summary.

# Skills Worksheet Directed Reading A

**Section: Elements** 

#### **Identifying Elements by Their Properties**

Match the correct description with the correct term. Write the letter in the space provided.



#### **GROUPING ELEMENTS**

#### **Categories of Elements**

Use the terms from the following list to complete the sentences below.















#### **Categories Are Similar**

Match the correct description with the correct term. Write the letter in the space provided.

\_\_\_\_\_ 14

4.	<b>,</b>	•	_ •	,	_#
	1				


Match the correct description with the correct term. Write the letter in the space provided.

- \_\_\_\_\_ 19.اً \_ , محد , را
- \_\_\_\_\_20. [ 1, 1, \_1 ]

## **Directed Reading A**

#### **Section: Compounds**

Write the letter of the correct answer in the space provided.



COMPOUNDS: MADE OF ELEMENT550.57n3R578.Tm 0.0001 Tc 0.1413 Tw [copper]]J /F1 1 Tf -5

#### **Properties: Compounds Versus Elements**

#### The Ratio of Elements in a Compound

d./F1Industr6.3(ue0 -127143 5D20.0)41(rTw it5 Tm -- 0.02lett)1.23pace provide1.1111 nd

#### **Compounds in Nature**

\_\_\_\_ 12.



- a.

\_\_\_\_ 13.

- a. i 🛌

- - C. ≤ ( | 1 k ) d. k (1

## **Directed Reading A**


#### **Section: Mixtures PROPERTIES OF MIXTURES**

Use the terms from the following list to complete the sentences below.

#### Separating Mixtures Through Physical Methods

Match the correct description with the correct term. Write the letter in the space provided.

#### **SOLUTIONS**



Use the terms from the following list to complete the sentences below.

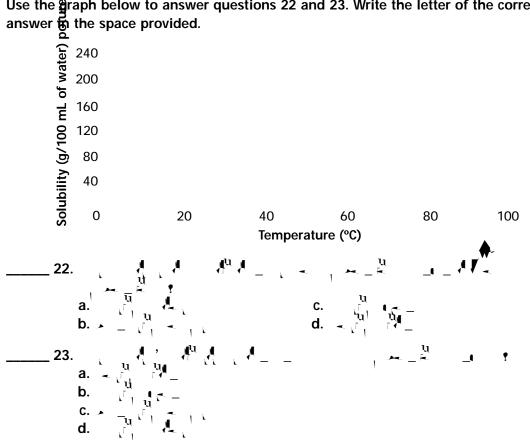


#### CONCENTRATION OF SOLUTIONS

Write the letter of the correct answer in the space provided.



Use the graph below to answer questions 22 and 23. Write the letter of the correct



-1 <del></del>		_	
Directed Reading	A continued		

#### **Elements**

#### **VOCABULARY**

In your own words, write a definition of the following terms in the space provided.

1. ₹, .

2. 🚾 🖟 🔟

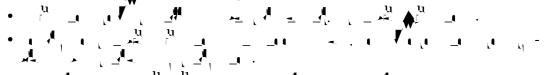
3. \_.

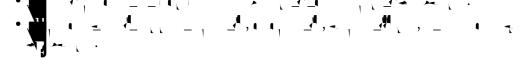
4. . . . \_1

5., \_# ,

#### **SECTION SUMMARY**

Read the following section summary.





#### Compounds

#### **VOCABULARY**

In your own words, write a definition of the following term in the space provided.

1. , . iu

#### **SECTION SUMMARY**

Read the following section summary.




#### **SECTION SUMMARY**

Read the following section summand.

## **Directed Reading A**

# **Section: Development of the Atomic Theory** (pp. 164–171) THE BEGINNING OF ATOMIC THEORY

Write the letter of the correct answer in the space provided.



#### DALTON'S ATOMIC THEORY BASED ON EXPERIMENTS



#### THOMSON'S DISCOVERY OF ELECTRONS



Use the terms from the following list to complete the sentences below.

the second of the second

7.  $\frac{1}{1} = \frac{1}{1} = \frac$ 

8.

		_	

Section: The Atom (pp. 172–179)

#### THE PARTS OF AN ATOM

**Subatomic Particles** 



The Nucleus



Match the correct description with the correct term. Write the letter in the space provided.

**Outside the Nucleus** 

#### **Properties of Isotopes**

a.

b.

#### The Difference Between Isotopes

b.

20.

**a**. 1

**b**. 11

**c.** 10

**d**. 16

#### **Naming Isotopes**

12 •

b. <u>-</u> 1-12

c. <u>-</u> -6

**d.** -18

#### Isotopes and Atomic Mass

 $\mathbf{d.} = \begin{bmatrix} 1 & 1 & 1 \end{bmatrix}$ 

Skills	Worksheet
JKIIIJ	WOIRSHEEL )

## **Vocabulary and Section Summary A**

## **Development of the Atomic Theory VOCABULARY**

In your own words, write a definition of the following terms in the space provided.

- 1.\_ ,
- 2. -
- 3. 1 t 1 t
- 4. 🗸 🗸 🐧 u

#### **SECTION SUMMARY**

Read the following section summary.


 $\bullet \quad , \quad \bullet \quad , \quad \bullet \quad \quad \bullet \quad \quad = , \quad = \bullet \quad , \quad \quad \bullet \quad 1.$ 

<u></u>		 
Skills Worksheet		
Vocabulary and Section Summar	rv A	

The Atom VOCABULARY							

## **Section: Arranging the Elements** (pp. 194–201) **DISCOVERING A PATTERN**

Write the letter of the correct answer in the space provided.



**Periodic Properties of the Elements** 


**Predicting Properties of Missing Elements** 



#### CHANGING THE ARRANGEMENT

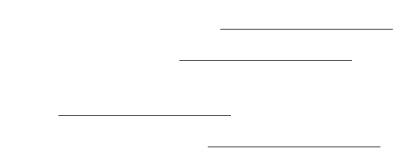


#### PERIODIC TABLE OF THE ELEMENTS



#### THE PERIODIC TABLE AND CLASSES OF ELEMENTS

Use the terms from the following list to complete the sentences below.



Directed Reading A co		· · · -	_	
DECODING THE PERIOR Chemical Symbols	DIC TABLE			
			-	

## Atomic Number

- 22. a.
  - b. . .
  - c.
- 23. b. C.
- 24. b.
  - c. d. \_
- 25.

#### **Section: Grouping the Elements** (pp. 202–209)

Write the letter of the correct answer in the space provided.



#### **GROUP 1: ALKALI METALS**

c. d. -


#### **GROUP 2: ALKALINE-EARTH METALS**

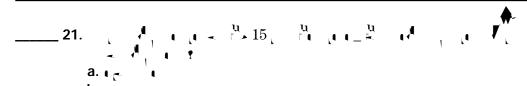
#### **GROUPS 3–12: TRANSITION METALS**

#### **Properties of Transition Metals**

#### **GROUP 13: BORON GROUP**

Use the terms from the following list to complete the sentences below.





#### **GROUP 18: NOBLE GASES**

- C. . .

18 • • • • 18 • a.

- b. ⊾
- C. -
- d. 🖊

- b. جـ ـه
- C. 🚤
- d.\_ . .

#### **HYDROGEN**

\_\_\_\_ 30. \_ \_ \ a.

- b.
- c.

a.

- b. -

#### The Uniqueness of Hydrogen

\_ 32.

## **Vocabulary and Section Summary A**

## **Arranging the Elements VOCABULARY**

In your own words, write a definition of the following terms in the space provided.

1. . .


2. عد

3. - U

4. 🛌 👢

#### **SECTION SUMMARY**

Read the following section summary.



### **Vocabulary and Section Summary A**

#### **Grouping the Elements**

#### **VOCABULARY**

In your own words, write a definition of the following terms in the space provided.

1. 4. 4. 4.

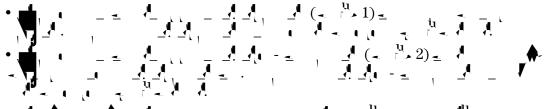
2. \_! \_! \_ \_!

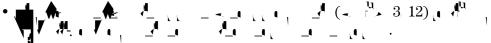
3. 🖊

4.

#### **SECTION SUMMARY**

Read the following section summary.





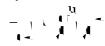


• 
$$\frac{1}{\sqrt{100}} = \frac{1}{\sqrt{100}} = \frac{$$

## **Section: Electrons and Chemical Bonding** COMBINING ATOMS THROUGH CHEMICAL BONDING



Use the terms from the following list to complete the sentences below.



7. (t) - - - (t)



8. **1** 



(• ) \_\_\_\_\_\_\_

#### TO BOND OR NOT TO BOND

Write the letter of the correct answer in the space provided.

\_\_\_\_\_ 11.

b.  $\mathbf{u}^{\mathbf{u}}_{\mathbf{u}}$ 

d. 11 - 11 - 1

\_\_\_\_\_ 12.

b.  $= \begin{bmatrix} u & 6 \\ u & 10 \end{bmatrix}$ 

d. 🗻 🗀 18

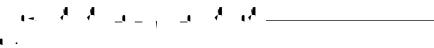
Use the terms from the following list to complete the sentences below.

ų,

13.

14.  $u^{(1)} = u^{(1)} =$ 

15. <sub>-</sub>



**16.** 



#### **Section: Ionic Bonds** FORMING IONIC BONDS

Write the letter of the correct answer in the space provided.

#### **Charged Particles**

#### FORMING POSITIVE IONS

- **a**. 1<sup>+</sup>
- **b**. 3<sup>+</sup>
- **c.** 2+
- **d**. 2

#### The Energy of Gaining Electrons

- a. 1-
- b. 🗻 🕠
- C.
- d. -

#### FORMING IONIC COMPOUNDS

- c. u u
- d .

- IONIC COMPOUNDS

#### Properties of Ionic Compounds


17 **A** M.V.

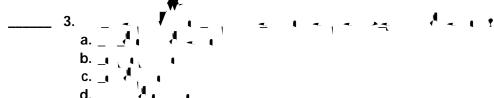


## **Section: Covalent and Metallic Bonds** (pp. 236–241) **COVALENT BONDS**

Write the letter of the correct answer in the space provided.

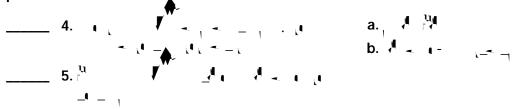






#### **Covalent Bonds and Molecules**

Match the correct description with the correct term. Write the letter in the space provided.



#### **COVALENT COMPOUNDS AND MOLECULES**



#### **The Simplest Molecules**

#### **More-Complex Molecules**

Use the terms from the following list to complete the sentences below.

12

13.

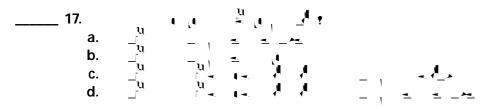
#### **METALLIC BONDS**

Use the terms from the following list to complete the sentences below.



**Movement of Electrons Throughout a Metal** 

Write the letter of the correct answer in the space provided.



**PROPERTIES OF METALS** 



Match the correct definition with the correct term. Write the letter in the space provided.



_		. Ł	 
-			
-			
-			
-			
-			
-			
-			
-			
-			

Skills	Worksheet

## **Vocabulary and Section Summary A**

### **Ionic Bonds**


**VOCABULARY** 

In your ow	n words, write a	definition	of the	following	terms i	in the sp	ace pro	vided.
1. ,	•							

۷٠ ۱			

#### **SECTION SUMMARY**

Read the following section summary.



### **Vocabulary and Section Summary A**

## **Covalent and Metallic Bonds VOCABULARY**

In your own words, write a definition of the following terms in the space provided.

- 1. \_∄ , , ,
- 2.

#### **SECTION SUMMARY**

Read the following section summary.


- \_\_molecule.
- = >= , \_! .!!
- A 1 A
- u , i

CL:II-	10/
SKIIIS	Worksheet

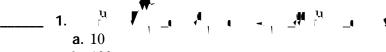
### **Section: Forming New Substances**

Use the terms from the following list to complete the sentences below.

#### **A Change of Properties**



#### **Section: Chemical Formulas and Equations CHEMICAL FORMULAS**



- **b**. 100
- **c.** 200
- **d**. 1,000

- a. b.
  - C.


Writing Formulas for Ionic Compounds

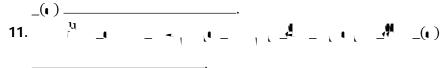
- **b**. 1
- **c.** 0
- **d**. 1

#### **CHEMICAL EQUATIONS**

**Describing Reactions by Using Equations** 

Use the terms from the following list to complete the sentences below.





The Importance of Accuracy

Write the letter of the correct answer in the space provided.



Why Equations Must Be Balanced

b. 🗗 C. -

d. 🛌 \_ 15.

#### **How to Balance an Equation**

\_\_ 16.

- a. **b**. 2
- **c.** 2 **d**. 2

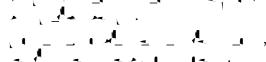
\_\_ 18. a. b. 'u c.

## Forming New Substances **VOCABULARY**

In your own words, write a definition of the following terms in the space provided.

#### **SECTION SUMMARY**





Skills	Worksheet)

### **Chemical Formulas and Equations** VOCABULARY

n your ov 1.	vn words, writ	e a definition	ot the followi	ng terms in the	space provided
••					


## **Directed Reading A**

### Section: Ionic and Covalent Compounds (pp. 282-285)

Write the letter of the correct answer in the space provided.


#### **IONIC COMPOUNDS AND THEIR PROPERTIES**

Use the terms from the following list to complete the sentences below.



#### **Brittleness**

Write the letter of the correct answer in the space provided.



·
---

\_\_\_\_

\_\_\_\_

#### Solubility

### **Low Melting Points**

### **Electrical Conductivity**

	 _			

- b. عم\_م الله عمر.

c. - d.

#### **Acids React With Metals**

### **Acids Conduct Electric Current**

#### **Uses of Acids**

Match the correct description with the correct term. Write the letter in the space provided.

provided.
\_\_\_\_\_12. [4] a. \_ \_ \_ \_ \_ a.

\_\_\_\_\_13. t

#### **BASES AND THEIR PROPERTIES**

Write the letter of the correct answer in the space provided.



- a. \_1 \_ 1
- b. \_ \_u
- c. u

\_\_\_\_\_17.

- b. 1 1
- C. L (

Bases Have a Bitter Flavor and a Slippery Feel

- a. \_ \_ b .
- D. \_i \_
- d.

- a. \_ = 4
- C. \_1 & .

**Bases Change Color of Indicators** 

- a. b. - <sup>¶u</sup>
- C. \_(
- d. ►...

**Bases Conduct Electric Current** 

- b. ( \_\_\_\_\_
- C. 1
- d. d = u

#### **Uses of Bases**

Match the correct description with the correct term. Write the letter in the space provided.

## **Directed Reading A**

## **Section: Solutions of Acids and Bases** (pp. 292–295) **STRENGTHS OF ACIDS AND BASES**

Write the letter of the correct answer in the space provided.




**Strong Versus Weak Acids** 





Strong Versus Weak Bases



#### ACIDS, BASES, AND NEUTRALIZATION

Use the terms from the following list to complete the semences below.

Match the correct description with the correct term. Write the letter in the space provided.

#### Using Indicators to Determine pH

Write the letter of the correct answer in the space provided.

pH and the Environment

- - d. , \_ -

- - be d
  - C.

**SALTS** 



#### **Uses of Salts**

Match the correct description with the correct term Write the letter in the space provided.

\_\_\_\_ 21. t



\_\_\_\_ 23. tu

## **Ionic and Covalent Compounds VOCABULARY**

In your own words, write a definition of the following terms in the space provided.

- 3. <u>1</u>. , , !!

#### **SECTION SUMMARY**

Skills	Worksheet

## Acids and Bases **VOCABULARY**

In your own words, write a definition of the following terms in the space provided.

- 1. \_ \
- 2. . \_ -
- 3. \_

#### **SECTION SUMMARY**

- u ·
- u . .

Skills	Worksheet

## **Solutions of Acids and Bases VOCABULARY**

In yo	our	own	words,	write a	definition	of the	following	terms	in the	space	provid	ed.
1. (	u	_ اٍر	, [<	•								

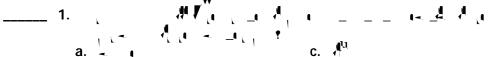
2.				

3.	_^			

## **Directed Reading A**

**Section: Elements in Living Things** (pp. 310–313) THE BONDING OF CARBON ATOMS

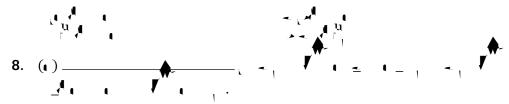
Write the letter of the correct answer in the space provided.



Carbon Backbones

Single Bonds

Use the terms from the following list to complete the sentences below.



#### OTHER ELEMENTS IN LIVING ORGANISMS

Write the letter of the correct answer in the space provided.

**Elements in Organic Compounds** 

Organic Compounds-Not Just from Living Things!

C. 
$$\frac{1}{2} = \frac{1}{4} = \frac$$

<u> </u>				
•				
		_		
-				

#### **PROTEINS**

Use the terms from the following list to complete the sentences below.



#### **NUCLEIC ACIDS**

Use the terms from the following list to complete the sentences below.


#### **DNA AND RNA**

Match the correct description with the correct term. Write the letter in the space provided.

#### OTHER IMPORTANT COMPOUNDS

Water

Write the letter of the correct answer in the space provided.



Salt

Skills Worksheet

## **Vocabulary and Section Summary A**

## **Elements in Living Things VOCABULARY**

In your own words, write a definition of the following term in the space provided.

#### **SECTION SUMMARY**



## **Compounds of Living Things VOCABULARY**

In your own words, write a definition of the following terms in the space provided.

- 1. 🛌 🔩 \_
- 2.
- 3. ዹ ૄ

#### **SECTION SUMMARY**

## **Directed Reading A**

## **Section: Measuring Motion**

	_ 👢	 _
Directed Reading A continued		
Directed Reading A continued		

#### **Speed Versus Velocity**

\_ 13.

14.

**a.** 600., / b. 600 // c. 600 //

**d**. 600

#### **Changing Velocity**

#### **ACCELERATION**

Use the terms from the following list to complete the sentences below.

4\_.

. . . 

**V** \_**4**(. . . . ) / 11 10.7893 0

 -

#### Forces in the Same Direction

### **Forces in Opposite Directions**

### BALANCED FORCES: NO CHANGE IN MOTION

**a.** 0 **b.** 1 **c.** 2 **d.** 3

Use the terms from the following list to complete the sentences below.

13.

14.

#### **UNBALANCED FORCES: VELOCITY CHANGES**

Use the terms from the following list to complete the sentences below.

16.

17.

#### **Unbalanced Forces and Direction of Motion**

Write the letter of the correct answer in the space provided.

a. \_**√** 


\_\_\_\_ 21.

20.

## **Directed Reading A**

### **Section: Friction: A Force That Opposes Motion (pp. 350-355)**

Write the letter of the correct answer in the space provided.




### THE SOURCE OF FRICTION





#### The Effect of Force on Friction

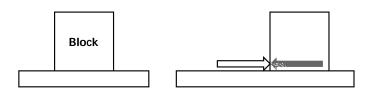


#### The Effect of Material on Friction



	_ '	
irected Reading A continued		
Trected Reading A continued		
6.		
0.		

Use the figures below to answer questions 13, 14, and 15. Write the letter of the correct answer in the space provided.



## FRICTION: HARMFUL AND HELPFUL

d.

### **Ways to Reduce Friction**

### Ways to Increase Friction

b. <u>√</u>.

C. -. -.

## **Measuring Motion VOCABULARY**

In your own words, write a definition of the following terms in the space provided.

1.

3. 🚜 🛴

4.\_ 4.\_ .

#### **SECTION SUMMARY**

-			
-			
-			
-			

### **Vocabulary and Section Summary A**

# Friction: A Force That Opposes Motion **VOCABULARY**

In your own words, write a definition of the following term in the space provided.

1.- , , ,

#### **SECTION SUMMARY**

Read the following section summary.





#### WEIGHT AND GRAVITATIONAL FORCE


#### The Differences Between Weight and Mass

#### **GRAVITY AND STATIC OBJECTS**


\_ 16.

# **Section: Gravity and Motion GRAVITY AND FALLING OBJECTS**

Write the letter of the correct answer in the space provided.



**Gravity and Acceleration** 



**Acceleration and Changes in Velocity** 

Match the correct description with the correct term. Write the letter in the space

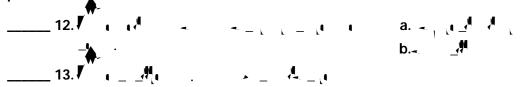
#### AIR RESISTANCE AND FALLING OBJECTS

Write the letter of the correct answer in the space provided.



#### **Acceleration and Terminal Velocity**

Match the correct description with the correct term. Write the letter in the space provided.



#### PROJECTILE MOTION AND GRAVITY

Write the letter of the correct answer in the space provided.



#### **Horizontal Movement**



#### **Vertical Movement**

\_\_\_ 16. a. 🔩 \_ \

\_\_\_\_ 17.

in in the

#### **ORBITING AND GRAVITY**

a.

Section: Newton's Laws of Motion (pp. 384-391)


#### **NEWTON'S FIRST LAW**

Part 1: Objects at Rest


Write the letter of the correct answer in the space provided.



Part 2: Objects in Motion



Friction and Newton's First Law



Inertia and Newton's First Law

- c.

- C. \_ \_

Mass and Inertia

#### **NEWTON'S SECOND LAW OF MOTION**

Part 1: Acceleration Depends on Mass

\_\_\_\_ 10.



Part 2: Acceleration and Force

- b.
- C.

Chille	Worksheet
SKIIIS	MOLKSHEEL

# Skills Worksheet Vocabulary and Section Summary A

# **Gravity: A Force of Attraction**

OCADULARI					
n your own w	ords, write a def	inition of the	following term	s in the space	provided.
1 \					
<b>A</b>					
2.					
3					
1					

٦					
Skills Works	heet				
Vocahi	ulary and	Section	Summ	arv A	
TOCADO	aidi y diid	Jettioi	- Juiiiiii	<u> </u>	

# **Vocabulary and Section Summary A**

# Newton's Laws of Motion **VOCABULARY**

In your own words, write a definition of the following term in the space provided.

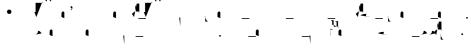
1.4- 1-

#### **SECTION SUMMARY**

Read the following aection summary.









#### Section: Fluids and Pressure (pp. 406–411)

Use the terms from the following list to complete the sentences below.



3. 
$$\leq \sqrt{1}$$
 ,  $\sqrt{2}$  ,  $\sqrt{2}$ 

#### **FLUIDS AND PRESSURE**

Use the terms from the following list to complete the sentences below.

#### **Pressure and Bubbles**

Write the letter of the correct answer in the space provided.




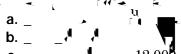
#### ATMOSPHERIC PRESSURE

Match the correct description with the correct term. Write the letter in the space provided.

Variation of Atmospheric Pressure

Write the letter of the correct answer in the space provided.

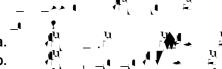




**Atmospheric Pressure and Depth** 

**Pressure Changes and Your Body** 

\_\_\_\_ 16.





#### WATER PRESSURE

#### Water Pressure and Depth

\_\_\_ 17.

#### **Density and Water Pressure**

a. 10 h b. 100 h c. 1,000 h

**d.** 8,000

d.

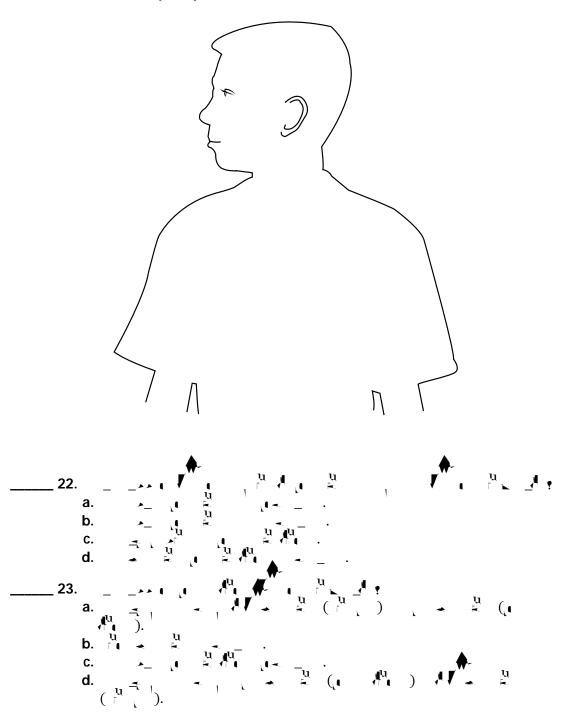
\_\_\_ 19. b.  $\P^{u}$ c.

20.

#### PRESSURE DIFFERENCES AND FLUID FLQW


#### **Pressure Differences and Breathing**

Use the drawing below to answer questions 22 and 23. Write the letter of the correct answer in the space provided.




#### **Pressure Differences and Tornadoes**

\_\_ 24. a. b.




#### **Section: Buoyancy and Density**

Write the letter of the correct answer in the space provided.



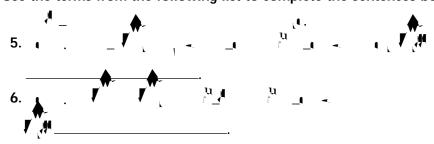
#### **BUOYANT FORCE AND FLUID PRESSURE**

Use the terms from the following list to complete the sentences below.




#### WEIGHT VERSUS BUOYANT FORCE

Use the terms from the following list to complete the sentences below.



#### **Sinking**



#### Floating

b.

#### **Buoying Up**

#### **DENSITY AND FLOATING**

\_\_\_ 10. \_\_\_ 11.

#### **More Dense Than Air**


#### Less Dense Than Air

\_\_\_\_ 13.

#### **DETERMINING DENSITY**



#### Volume of a Regular Solid



# **Vocabulary and Section Summary A**

#### **Fluids and Pressure**

#### **VOCABULARY**

In your own words, write a definition of the following terms in the space provided.

- 1. 📲
- 2. -
- 3. <u>\_</u>

#### **SECTION SUMMARY**

Read the following section summary.

-			
-			
-			

#### **Section: Stars**

Write the letter of the correct answer in the space provided.

#### COLOR OF STARS

#### **Types of Spectra**

Use the terms from the following list to complete the sentences below.



#### **Trapping the Light: Cosmic Detective Work**

Write the letter of the correct answer in the space provided.

#### **Identifying Elements by Using Dark Lines**

The Types of Elements in a Star

- a. 1\_1 1
- C. 1\_1 4

#### **CLASSIFYING ŞTARS**

\_\_\_\_16. \( \bigve{V} \), \( \int \), \( \i

- a. رَـ
- b. \_
- d. ....

**Differences in Temperature** 

- **a.** , L
- b. \_
- d. d.

#### **Differences in Brightness**

- b. 1 1 1 1 1 1 =
- C. , = 1, Fu =
- d. + - 1

- C. 7 (\* 1 j) ~

22.  $\frac{1}{a. 14}$   $\frac{1}{a. 14}$   $\frac{1}{a. 14}$   $\frac{1}{a. 14}$   $\frac{1}{a. 9.8}$   $\frac{1}{a. 9.8}$ 

#### **HOW BRIGHT IS THAT STAR?**

#### **Apparent Magnitude**

Use the terms from the following list to complete the sentences below.



#### **DISTANCE TO THE STARS**

Use the terms from the following list to complete the sentences below.



#### **MOTIONS OF STARS**

The Apparent Motion of Stars

Write the letter of the correct answer in the space provided.

\_\_\_\_\_ 27. \_\_\_\_ a.

#### Section: The Life Cycle of Stars


#### **TYPES OF STARS**

Write the letter of the correct answer in the space provided.



#### THE LIFE CYCLE OF SUNLIKE STARS

Use the terms from the following list to complete the sentences below.



#### A TOOL FOR STUDYING STARS

Write the letter of the correct answer in the space provided.

#### The H-R Diagram

- **c.** ,∟
- d. \_

- **c.** ւ∟
- d. \_

--- t i i i

#### Match the correct description with the correct term. Write the letter in the space provided.

\_\_\_\_ 13. - -

- \_\_\_\_\_14.
- \_\_\_\_\_ 15<sub>\*-</sub> \_ \_
- \_\_\_\_16.4

- a. ( 👫 ) 🗻
- b. 🔥 ) <u>-</u>
- c. 🕌 🚤
- d. , <u>-</u>

#### THE AGING OF MASSIVE STARS

Use the terms from the following list to complete the sentences below.





#### **Section: Galaxies**

Write the letter of the correct answer in the space provided.

#### **TYPES OF GALAXIES**

Match the correct description with the correct term. Write the letter in the space provided.

\_\_\_\_\_ 2.

#### **QUASARS**

#### **ORIGIN OF GALAXIES**

#### **Section: Formation of the Universe**

Write the letter of the correct answer in the space provided.



THE BIG BANG THEORY

\_\_\_\_\_ 2.

#### **Cosmic Background Radiation**

\_\_\_\_\_ 6. \_\_ i = i = i = i = i !

- C.  $A = \frac{1}{10}$ .  $A = \frac{10}{10}$
- d. \_ . < [1] < \_ , 1

- C. ૄા ૨ ૧ ૄા d. ા<sup>તા</sup> ા૨ દેવ<sub>ા</sub> :

#### **GRAVITY AND THE UNIVERSE**


- C. ₹ \_ u

- $\mathbf{d}. \leftarrow \mathbf{1} \quad \mathbf{d}.$

#### A Cosmic Repetition

- b. \_ , \_ ,
- - b. \_u\_1 1 1 1 1

## HOW OLD IS THE UNIVERSE?



#### A FOREVER-EXPANDING UNIVERSE?



	A	 	
kills Worksheet)			

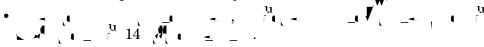
-			
-			
-			

Skills	Worksheet

# Formation of the Universe **VOCABULARY**

In your own words, write a definition of the following term in the space provided.

#### **SECTION SUMMARY**



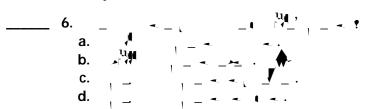
# **Directed Reading A**

## Section: A Solar System Is Born (pp. 472–479)

Write the letter of the correct answer in the space provided.

#### THE SOLAR NEBULA

#### **Gravity Pulls Matter Together**

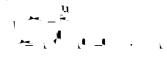


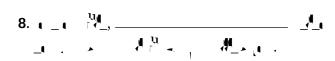
**Pressure Pushes Matter Apart** 

Use the terms from the following list to complete the sentences below.











**UPSETTING THE BALANCE** 

Write the letter of the correct answer in the space provided.

1 N

d.

**HOW THE SOLAR SYSTEM FORMED** 

From Planetesimals to Planets

\_\_\_\_\_ 11.



N-1 - 4- 1 - 11 -

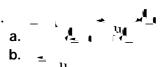
b. ¬ .

\_\_\_\_\_ 12.



C. (\)

\_\_\_\_\_ 13.



, <sup>14</sup>\_#

c. '\'\
d. \[ \sigma\_1 \] \_1 \_1 \_1

#### The Birth of a Star

#### **Nuclear Fusion**

#### **Conditions Required for Fusion**

#### **Fusion in the Sun**

#### **MEASURING INTERPLANTETARY DISTANCES**

Match the correct description with the correct term. Write the letter in the space provided.

#### THE INNER AND OUTER SOLAR SYSTEMS

Match the correct description with the correct term. Write the letter in the space provided.

# **Directed Reading A**

#### **Section: The Inner Planets**

Write the letter of the correct answer in the space provided.

1. = u terrestrial planets?

#### **MERCURY: CLOSEST TO THE ŞUN**

b. ₁¹¹

c. d.

c. \_(

#### **Days and Years on Mercury**

**b**. 150

d. 220

Directed Read	ing A continue	ed .			
Match the correctoroutlet.	t description	with the co	rrect term. \	Write the lette	er in the space
7.					

The Atmosphere of Venus

Write the letter of the correct answer in the space provided.

#### **MARS: THE RED PLANET**

#### The Atmosphere of Mars

\_\_ 21.

- b.

#### Water on Mars

#### Where Is the Water Now?

#### **Volcanoes on Mars**

- b. c.
- d.

26. b.

- c.

# **Directed Reading A**

Section: The Outer Planets (pp. 486-491)

Write the letter of the correct answer in the space provided.

**JUPITER: A GIANT AMONG GIANTS** 





#### The Exploration of Jupiter



#### **URANUS: A SMALL GIANT**

b.

#### **A Tilted Planet**

\_\_\_\_\_ 13. a.

#### **NEPTUNE: THE BLUE WORLD**

\_\_\_\_ 15. b۔

#### The Weather on Neptune

\_\_\_\_ 16. \_\_\_\_ 17. \_\_\_100 / c. \_\_\_\_ 300. / d. \_\_\_ 1,000. /

#### **PLUTO: A DWARF PLANET**

#### A Small World

- b. \_ \_ i d ~ \_ \_ i \_ h \_ i d \_ \_ i \_ \_ c.
- da . \_1 ,

#### **Beyond Pluto**

\_\_\_\_\_20.

- c. the d

- **a.** 2003 313
- b. ₄<sup>tu</sup>
- C. <u>-</u> (

# **Directed Reading A**

### **Section: Moons**

Write the letter of the correct answer in the space provided.



#### **Eclipses**

Write the letter of the correct answer in the space provided.

Match the correct description with the correct term. Write the letter in the space provided.

#### The Moon's Tilted Orbit

Write the letter of the correct answer in the space provided.

#### THE MOONS OF OTHER PLANETS

20.

a.

b.

c.

d.

d.

#### The Moons of Mars

#### The Moons of Neptune

b. - 1 = 11 - 11 11 11 = - - - .

 $\frac{d}{dt} = -\frac{1}{2} \cdot \frac{1}{2} - \frac{1}{2} \cdot \frac{1}{2}$ 

#### The Moon of Pluto


\_\_\_\_\_ 30.

Skills	Worksheet

# Skills Worksheet Directed Reading A

**Section: Small Bodies in the Solar System** 

#### **Comet Orbits**




#### **Long- and Short-Period Comets**

Match the correct description with the correct term. Write the letter in the space provided.

#### **ASTEROIDS**

Use the terms from the following list to complete the sentences below.



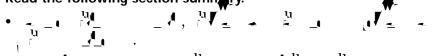
## A Solar System Is Born

**VOCABULARY** 

In your own words, write a definition of the following terms in the space provided.

- 2.
- 3. \_ 1 1 1 1 1 1 1 1

#### **SECTION SUMMARY**



- nebula.

## The Inner Planets

#### **VOCABULARY**

In your own words, write a definition of the following terms in the space provided.

- المالي م عم .1

#### **SECTION SUMMARY**


Skills	Worksheet

## The Outer Planets

**VOCABULARY** 

In your own words, write a definition of the following term in the space provided.

#### **SECTION SUMMARY**



	Skills	Worksheet
--	--------	-----------

#### **Moons**

#### **VOCABULARY**

In your own words, write a definition of the following terms in the space provided.

- 1. \_ 🤻
- 2. 🗻 \_
- 3.

#### **SECTION SUMMARY**



- phases.
- moons.